OTC&FS EXECUTIVE SUMMARY

2024 Q4

- 439.9 mn Eur, PPP*, 5.7% growth rate
- 71.2 mn units, 1.9%, growth rate

YEAR 2024

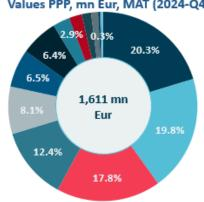
- 1,610.6 mn Eur, PPP*, 5.7% growth rate
- 264.8 mn units, 2.3% growth rate



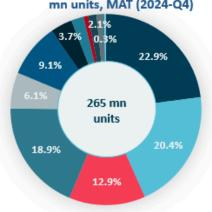
OTC&FS MARKET BY SEGMENTS



OTC market by segments Values PPP, mn Eur, MAT (2024-Q4)



OTC market by segments mn units, MAT (2024-Q4)



Cough Cold and Allergy Gastrointestinals

Vitamins Minerals and Supplements

Analgesics Dermatologicals

Systemic cardiovasculars

Genito urinary system and sex hormones

Musculoskeletal

Sleep aids

Oral care

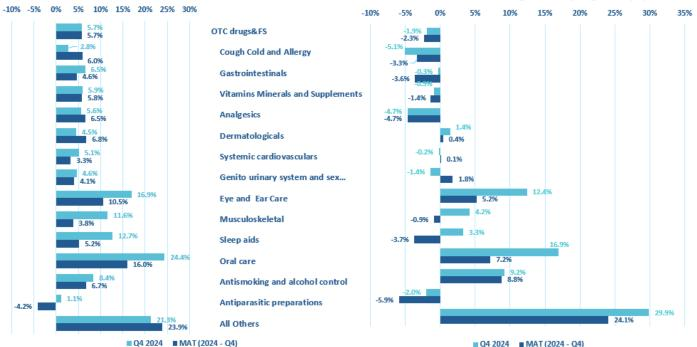
Antismoking and alcohol control

Antiparasitic preparations

All Others

OTC market PPP Values growth by segment (%)

OTC market volume growth by segment (%)



OTC&FS EXECUTIVE SUMMARY

TOP 5 CORPORATIONS per SEGMENT

OTC&FS market by segments and Top 5 players (Values PPP, mn Eur YEAR 2024)



TOP 3 BRANDS per SEGMENT



oro.		2024 - Q4				Year 2024			
OTC by categories	Values			Values PPP	Values PPI				
PRODUCT NAME	ppp	MS(%)	1	Growth (%,	PPP	MS(%)	Gr	owth (%	
	mn EUR			EUR)	mn EUR			EUR)	
OTC drugs & Food Supplements	439.9	100%	+	6%	1,610.6	100%	+	6%	
Cough Cold and Allergy	100.5	23%	+	3%	326.7	20%	+	6%	
PARASINUS Cough Cold and Allergy	7.7	8%		-6%	26.7	8%	+	5%	
NUROFEN	7.5	8%	+	8%	24.4	8%	+	18%	
THERAFLU	5.3	5%	٠	-11%	16.4	5%	+	14%	
Gastrointestinals	83.8	19%	۰	7%	318.7	20%	+	5%	
NO-SPA	4.4	5%	+	6%	16.3	5%	+	196	
ESSENTIALE FORTE	2.9	496	٠	-12%	13.1	4%	+	6%	
LAGOSA	3.3	496	۰	19%	12.0	496	+	6%	
Vitamins Minerals and Supplements	79.1	18%	+	6%	286.0	18%	+	6%	
MAGNEROT MINERALS and Supplements	3.2	4%	+	33%	12.6	496	+	15%	
	4.5	6%	+	27%	10.6	496	+	14%	
MOLEKIN		496	+			496	+	31%	
URIMIL	3.0		+	32%	10.4		+		
Analgesics	53.5	12%	+	6%	200.0	12%	+	7%	
NUROFEN	17.0	32%	+	5%	67.3	34%	+	9%	
VOLTAREN	4.4	8%	+	39%	13.7	7%	+	13%	
ANTINEVRALGIC FORTE	3.4	6%	+	55%	11.0	6%	+	36%	
Dermatologicals	30.6	7%	+	5%	130.4	8%	+	7%	
CICATRIDINA	4.1	13%	+	3%	16.8	13%	_	15%	
BETADINE	2.4	8%	+	7%	9.7	796	+	13%	
BANEOCIN	1.8	6%	4	2%	8.6	7%	_	4%	
Systemic cardiovasculars	26.8	6%	4	5%	104.0	7%	_	3%	
ASPENTER	10.9	41%	4	10%	41.2	40%	_	13%	
ASPACARDIN	2.8	10%	╀	1%	10.6	10%	<u> </u>	0%	
EXTRAVALERIANIC BIOFARM CARDIO	1.6	6%	╀	6%	5.9	6%	╚	-14%	
Genito urinary system and sex hormones	27.9	6%	╀	5%	103.7	6%	\perp	4%	
URACTIV	4.5	16%	╀	2%	16.3	16%	\perp	9%	
MARATON FORTE	2.6	9%	L	6%	9.4	9%	\perp	5%	
URINAL	2.0	7%	▮	-16%	8.5	8%	_	7%	
Eye and Ear Care	11.8	3%	╀	17%	45.9	3%	_	11%	
MACUSHIELD	1.3	11%	L	38%	4.5	10%		37%	
VIZIK	1.0	8%	┸	94%	4.0	9%	╙	23%	
THEALOZ	0.8	6%	L	1%	2.9	6%		496	
Musculoskeletal	10.0	2%	L	12%	36.0	2%		4%	
SUPRAMAX	1.3	13%	L	14%	4.4	12%		196	
PROENZI ARTROSTOP	0.9	9%	L	13%	3.1	9%		5%	
MUVON	0.8	8%	L	21%	3.0	8%		-3%	
Sleep aids	6.9	2%	L	13%	25.1	2%		5%	
STRESSCLEAN COMPLEX	1.6	23%	L	23%	5.4	22%		9%	
OPTISOMN	0.9	13%		22%	3.1	12%		11%	
SEDATIF PC	0.7	10%		2%	2.9	12%		896	
Oral care	5.5	1%		24%	20.0	1%		16%	
TANTUM VERDE	1.7	30%		5%	6.1	31%		296	
TANTUM VERDE FORTE	1.0	18%		18%	3.5	18%		17%	
CAMILIA	0.5	9%		34%	1.8	9%		48%	
Antismoking and alcohol control	1.3	0%		8%	5.2	0%		7%	
DEFUMOXAN	0.6	49%		-3%	2.8	53%		1%	
NICORETTE	0.6	46%	Т	19%	2.2	43%		15%	
EMETIX HANGOVER	0.1	5%	T	105%	0.2	496		79%	
Antiparasitic preparations	0.9	0%	T	1%	3.1	0%		-4%	
WORMEX	0.4	44%	Ť	4%	1.4	44%		-1%	
PARANIX	0.2	24%		-18%	0.7	23%		-27%	
DR. MAX LOSINIT	0.1	6%	f	23%	0.2	796		53%	
All Others	1.5	0%	t	21%	5.6	0%	+	24%	
			1						